

## **GLOBAL JOURNAL OF BIO-SCIENCE AND BIOTECHNOLOGY**

© 2004 - 2020 Society For Science and Nature (SFSN). All rights reserved

www.scienceandnature.org

# ASSESSMENT OF WEEDING IN TRANSPLANTED RICE THROUGH MECHANICAL MEANS

Gangwar, S.K. & Reyaz Ahmad KVK, Madhopur, (RPCAU) West Champaran, Bettiah, Bihar Corresponding Authors email: drskgangwar3@gmail.com

#### ABSTRACT

The economical method for weeding has a significant role in reducing cost of operation and enhance timeliness of operation. In this study T1 (Farmers practice, weeding by khurpi), T2 (Cono weeder) and T3 (Weeding by grubber developed by KVK, Madhopur) were observed in plot size 500 m² and data recorded for different parameters i.e. Field Capacity (ha/day), Weed mortality, Man-days/ha, Cost of operation (Rs /ha), Yield (q/ha), Cost of cultivation (Rs./ha), Gross return (Rs/ha), Net return (Rs./ha) and BC ratio for this experiment. The result showed that T3 better result in Gross return (Rs.64400/ha), Net return (Rs. 36700 /ha) and BC ratio (2.41) respectively.

KEY WORDS: Rice, economical method, weeding, cultivation cost, net return.

#### INTRODUCTION

Half of the world is using Rice (Oryza sativa L.) as a food (Sinha and Talati, 2007; Ginigaddara and Ranamuk haarachchi, 2009). Wheat, rice and barley are the most important cereals cultivated in India but rice production in India is adversely affected by such inhibiting factors as traditional modes of production, small-scale operations, irrigation difficulties, lack of appropriate tools and equipment for mechanized farming, and legal and administrative hindrances, all preventing the rapid growth of rice production. These problems necessitate the introduction of mechanized rice transplanting to achieve timelier establishment and better crop stands (Hemmat and Taki, 2003). Weeds decrease about 25% of ground's potential yield in the developing countries like India and they are serious threat for agricultural products. Besides, weeds compete to crop plants in catching vapor, light and food in growth season and causing disturbance in cultivation, maintenance, yield withdrawal and reduction in quality and quantity of products (Tamado and Milberg, 2000). Anaya (2003) showed in an experiment that almost 12% of the total waste production is related to the lack of weeds control in fields. In order to control weeds, there are different ways all over the world such as hand weeding methods, chemical weeding, mechanical weeding and a combination of them. Remington and Pasner, (2000) have done a research about weeds control in the direct cultivation of rice in Gambia and they found that every day delay in weeding causes 25 kg ha-1 decrease in rice yield crop in direct cultivation. Fernandes and Uphoff, (2002) found that application of rotary weeders in American rice fields can play as a key factor of weed controlling. They showed that rotary weeders cause an increase in ventilation and give air to the soil and finally the better growth of root, stem and claw. Mahadi et al. (2006) reported that the lack of weed control in rice fields causes 80-100% yield resuction in Nigerea. Senthillkumar (2003) compared the rotary hand weeders with the common methods of weeding in India. In that study the mechanical weed control significantly increased the grain yield of rice plants. Mechanical weeding has advantage of 10.9% of increase per hectare in yield crop rather than using hand weeding. Many researchers such as Moody (1990), Shibayama (1991), Uphoff (2003), Ramamoorthy et al. (1993), Rajkhowa (2008) studied the influence weeding on weeds/crop production. Atajuddin (2004) reported that the cost of mechanical weeding is almost 30% to 50% less than hand weeding. Today weeds management has an important role in increasing agricultural products all over the world (Ashton and Monaco, 1991). Rice production has some problems and seems that weed is one of them with major effect and cause 75 to 100% decreases in production (Imeokparia, 1989). Some of the effective factors in weeds population are rice genotype (variety), humidity, cultivation pattern, ploughing method, cultivation system, technology of weed controlling and etc. (Azmi and Baki, 2002). Acceptability of herbicides increased rapidly after 1980 due to the easiness of use and lack of need to costly labor. Therefore, weed control in rice is strongly dependent on herbicides (Kim et al., 2006; Khizar et al., 2003; Ishaya et al., 2007; Awan et al., 2000). Nowadays, finding the suitable methods of weed control has been aimed beside the consideration of environmental hazards. The purpose of this research is to examine the probability metrics of using weeder machines in order to control rice field weeds and compare the effects of mechanical, chemical and traditional ways on growth characteristic, yield and the yield components of rice.

About 15-20% of the weed population emerges in the period between one month and two months after transplanting (Zhang, 1996). Weeds decrease crop yields by 15 to 50 % depending on species, density and weeding time through competition with main crop for light, water

and nutrition (Hasanuzzaman et al., 2009). Patel et al. (1998) concluded that when the weeds were allowed to grow with the crop, the production was reduced by 48.6%. Presence of weeds may also help in increased population of insects and diseases that cause major losses to farmers. Therefore, timely weeding is very essential and can only be done by using mechanical weeders which perform the job of weeding in less time with reduction in cost of operation. The objective of weeding and inter cultivation operation is to provide best opportunity for the crop to establish and grow vigorously and to get the good yield. Common ways for controlling weeds include cultural, mechanical, biological and chemical ones. Mechanical control is performed by hand and mechanical weeders are having importance from agronomical and environmental condition points of view (Gite and Yadav, 1990). Mechanical control not only kills the weed between rows, but also loosen soil surface, ensuring better soil aeration and water intake capacity. Manual hand weeding can give more effective weeding but it is a slow and more labour consuming method (Biswas, 1990). Moody (1990,1998,) suggested that the first weeding operation is done 3 to 4 weeks after transplanting and required 25 to 34 labours per ha depending on the weed density and second weeding is generally done 15 to 30 days after first weeding and usually required 12 to 15 labours per ha. As labour are expensive and chemical measures affect environment causing soil and water pollution, therefore manually operated weeders like cono weeder, rotary weeder and power weeder/ Grubber may be used for controlling weeds. The efficiency of these weeders should be compared within themselves and also with hand weeding. Parida (2002) modified IRRI conical weeder and evaluated its field performance in paddy fields. He found that, field capacity and field efficiency of the weeder were 0.2 ha/h and 80%, respectively. Senthil Kumar (2003) compared the use of rotary weeder with the conventional hand weeding for wet season. Mechanical weed control significantly increased grain yields. Weeder use alone increased the plant height and enhanced the grain yield by 10.9 % as compared to manual hand weeding. In many parts of India, the hand weeder is a tool used in agriculture and allied activities to keep control of weeds in rice and other crop cultivation. Many different weeders have been designed, selected or proposed again with no clear definition of salient characteristics and no "definitive" design. From available literature, weeder is called push weeder, rotary weeder, mechanical hand weeder, rotary hoe or cono-weeder. All these designs are region specific to meet the requirements of soil type, crop grown, cropping pattern and availability of local resources (Goel et al., 2008; Gangwar and Ahmad, 2019). Hand weeding requires higher labour input and increased weight; operational difficulties in puddle field and design complexity with many working parts have been identified as major drawback in power weeders.

## MATERIALS AND METHODS

The experiment was conducted in rice during Kharif season. The weeding implements were selected on the basis of their field utility, availability, economic

conditions of farmers etc. Number of treatments was kept 3 with seven replications.

 $T_1$ = Farmers practice, weeding by khurpi

 $T_2$ = Cono weeder

 $T_3$ = Weeding by grubber developed by KVK, Madhopur Size of plot=  $500 \text{ m}^2$ 

## Observation

## Weeding efficiency/ % Weed mortality

Number of weeds was counted before and after the operation

% Weed mortality=  $(W_1-W_2)/W_1$  X100 Where  $W_1$ = Number of weeds before operation

 $W_2 =$  Number of weeds after operation

Damage factor, DF (%)

 $DF(\%) = (A / B) \times 100$ 

Where,

DF = plant damage, %

 $$A \!\!=\! No.$$  of injured plants (Cut or damaged) in 100~m length

B= Total No. of plants in 100 m length Other parameters recorded i.e. Time required for weeding, h/ ha, Field capacity ha/ day, Economics

## RESULTS AND DISCUSSION

## Weeding efficiency

The maximum weeding efficiency was observed in the plots of  $T_3$  (99%) followed by  $T_1$  (96%). Weeding efficiency of conoweeder was observed to be 90%.

## Weeding efficiency of different implement Plant damage

Highest percentage of plant injury was found in case of  $T_2$  (0.25%) followed by  $T_3$  (0.10%), and  $T_1$  (0%).

## Field capacity

Maximum field capacity 0.10 ha/day was achieved in case of  $T_3$  followed by  $T_2$  (0.09 ha/day). Minimum field capacity 0.017 ha/day was observed in case of  $T_1$ . Wide difference in field capacity of different tools/ implements is because of difference in width of soil cutting parts *i.e.* blades of implements as well as forward speed. Number of labourers required for weeding by grubber was 10 mandays/ha. In case of  $T_2$  number of labourers was 11mandays/ha. Maximum labourers requirement was in case of khurpi (59 man-days/ha)

## Field capacity of different weeding tools Economics

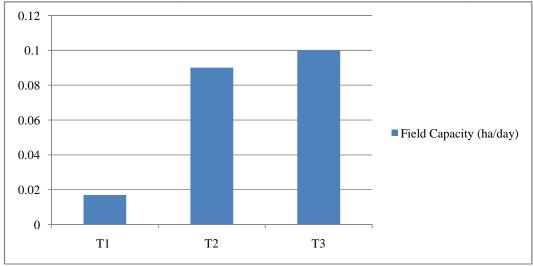
It is obvious from Table- 1 and graph 1-6 that maximum cost of operation was in case of  $T_1$  (Rs 12800/ha) and minimum in case of  $T_3$  (Rs. 2500/ha). Thus Rs 10300/ha could be saved by use of KVK Madhopur grubber. Cost of use of Cono weeder (Rs. 2750/ha) was slightly more against that of KVK Madhopur grubber.  $T_3$  gave maximum yield (35.49 q/ha) which was at par with that of  $T_2$  (32.31 q/ha)) and significantly superior to that of  $T_1$  (30.46 q/ha). Yields of  $T_2$  and  $T_1$  were at par. Cost of cultivation was maximum in case of  $T_1$  (Rs 37000/ha) and minimum in case of  $T_3$  (Rs 26700/ha). Thus reduction in cost of cultivation was 27.84%. Cost of cultivation in case of  $T_2$  was slightly higher than that of  $T_3$ . Net return was

maximum in case of  $T_3$  (Rs 36700/ha) and minimum in case of  $T_1$  (Rs 18285/ha). Thus net return was enhanced by

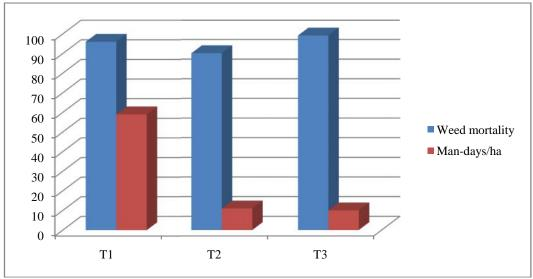
100.00%. Grubber resulted in maximum B.C. ratio (2.41), whereas khurpi resulted in minimum B.C. ratio (1.49).

**TABLE:** 1 Showing different treatments with experimented parameter with B:C ratio

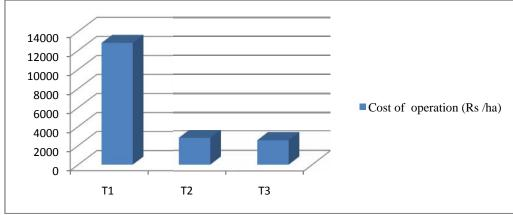
Technology	Field	Weed	Man-	Cost of	Yield	Cost of	Gross	Net	BC
option	Capacity	mortality	days/ha	operation	(q/ha)	cultivation	return	return	ratio
	(ha/day)			(Rs /ha)		(Rs./ha)	(Rs/ha)	(Rs./ha)	
$T_1$	0.017	96.0	59	12800.00	30.46	37000.00	55285.00	18285.00	1.49
<b></b>	0.00	00.0	1.1	2550.00	22.21	27000 00	50.550.00	21.650.00	0.15
$T_2$	0.09	90.0	11	2750.00	32.31	27000.00	58650.00	31650.00	2.17
$T_3$	0.1	99.0	10	2500.00	35.49	26700.00	64400.00	36700.00	2.41
- 3	V.1	,,,,		22 0 0.00	22.17	20.00.00	000.00	20,00.00	
CD <sub>5%</sub> =3.48, CV= 11.27%									



**GRAPH 1**: Field Capacity (ha/day)

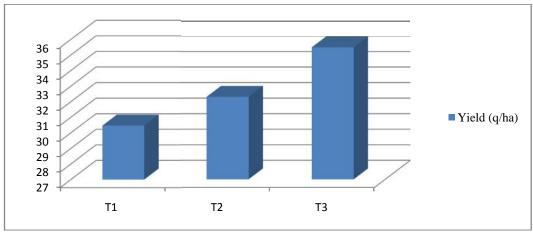


GRAPH 2: Showing weed mortality and used man-days/ha

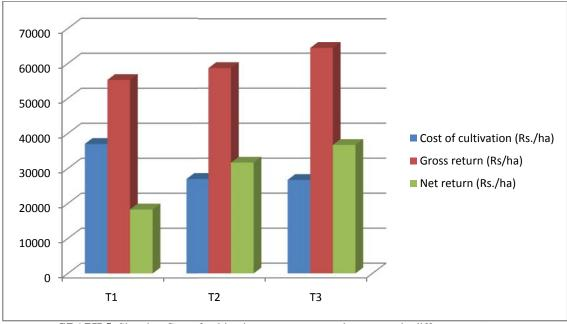


**GRAPH 3**: Cost of operation of different weeding tools

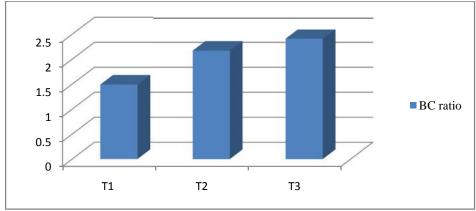
P



**GRAPH 4**: Showing Yield (q/ha)



**GRAPH 5**: Showing Cost of cultivation, gross return and net return in different treatments



**GRAPH 6:** Showing BC ratio in different treatments

#### REERENCES

Anaya, A.L. (2003) Allelopathy as a tool in the management of biotic resources. Cr Rev Plant Sci 19: 697-739.

Ashton, F.M., Monaco, T.J. (1991) weed science: principle and practices. 3rd edn. John Wiley and sons, New York, p 466.

Awan, I.U., Shahid, M., Nadeem, M.A. (2000) Comparative study of variable seeding rates and herbicides application for weed control in direct wet seeded rice. Pak J Bio Sci 3:1824-1826.

Azmi, M., Baki, B.B. (2002) Impact of continuous direct seeding rice culture on weed species diversity in the Malaysian rice ecosystem. Paper presented at the Regional Symposium on Environment and Natural Resource. Kualalumpur, Malaysia, 10-11 April 2002.

Biswas, H.S. (1990) *Soil tool interactions for mechanical control of weeds in black soils*. Unpublished Ph.D. thesis, Indian Institute of Technology, Kharagpur.

Fernandes, E.C., Uphoff, N. (2002) Summary from conference reports. In Assessment of the System for Rice Intensification (SRI). Paper presented at the Int Conf held in Sanya, China, 1–4 Apri 2002.

Gangwar, S.K. & Reyaz Ahmad (2019 Evaluation of Mechanical and Chemical Weed Management In Rice IJABR, VOL.9 (4) 2019: 318-322.

Goel, A.K., Behra, D, Behra, B.K. Mohanty, S.K. and Nanda, S.K. (2008). Development and ergonomic evaluation of manually operated weeder for dry land crops. Agricultural Engineering International: the CIGR Ejournal. Vol.X. December, 2008.

Ginigaddara, G.A.S., Ranamukhaarachchi, S.L.(2009) Effect of conventional, SRI and modified water management on growth, yield and water productivity of direct-seeded and transplanted rice in central Thailand. Aust J Crop Sci 3(5):278-286.

Gite, L.P. and Yadav, B.G. 1990. Optimum handle height for a push pull type manually operated dry land weeder. *Ergonomics*. 33 (12): 1487-1494.

Hemmat A, Taki O (2003) Comparison of compaction and puddling as pre-planting soil preparation for mechanized rice transplanting in very gravelly Calcisols in central Iran.Soil & Tillage Res 70: 65–72.

Hasanuzzaman, M., Ali, M.H., Alam, M.M., Akhtar, M., and Alam, F.K. (2009) Evaluation of pre-emergence herbicide and hand weeding on the weed control efficiency and performance of transplanted rice. *American-Eurasian J. Agron.* 2 (3): 138-143.

Imeokparia, P.O. (1989) Control of cut grass (*Leersia hexandra*) in direct seeded low land rice at Badeggi. Agronomy Seminar Ahmadu Bello University, Zaria.

Ishaya, D.B., Dadari, S.A., Shebayan, J.A.Y. (2007) Evaluation of herbicides for weed control in three varieties of upland rice (*Oryza Sativa* L.) in the Nigerian Savannah. Crop Prot 26: 1490- 1495.

Khizar, H., Awan, I.U., Hassan, G. (2003) Effect of different application times of herbicides on yield and yield components of rice in direct wet seeded rice culture. Online J Biol Sci 3: 119-123.

Kim, D.S., Marshall, E.J.P., Brain, P., Caseley, J.C. (2006) Modeling the effects of sub- lethal doses of herbicide and nitrogen fertilizer on crop- weed competition. Weed Res 46: 492-502.

Mahadi, M.A., Dadari, S.A., Mahmud, M., Babaji, B.A. (2006) Effect of pre- emergence herbicides on yield and yield components of rice. J Food Agric Environ 4(2): 164-167.

Moody, K. (1990) Post- planting weed control in direct seeded rice. Paper Presented at a Rice Symposium, Malaysian Agricultural Development Institute, Penang, Malaysia, 25- 27 September 1990.

Moody, K. (1998) Priorities for weed science research. In R.E. Evenson, R.W. Herdt and M. Hussain (eds.) Rice

Research in Asia progress and priorities. CAB International and International Rice Research Institute, Los Banos, Philippines. pp. 277-290.

Parida, B.C. (2002) Development and evaluation of starcum cono weeder for rice. Agric. Mechanization in Asia. *Afr. Latin Am.* 33 (3): 21-22.

Patel, N.M., Shah, P.M. and Patel, P.N. (1998) Comparative effect of different herbicides in upland rice. Kufri Badshah. *J. Indian Potato Assoc.* 22: 74-76.

Rajkhowa, D.J. (2008) Effect of herbicides with or without paddy weeder on weeds in transplanted summer rice(oryza sativa). Indian J Agron 52(2):107-110.

Ramamoorthy, K., Selvarao, K.V., Chinnaswami, K.N. (1993) Varietal response of rice to different water regimes. Indian J Agron 38: 468-469.

Remington, T.R.J., Posner, L. (2000) On-farm evaluation of weed control technologies indirect-seeded rice in The Gambia. Starkey P and Simalenga T (eds), Animal power for weed control, Technical Centre for Agricultural and Rural Cooperation, Wageningen, The Netherlands.

Senthillkumar (2003) Effect of weed control methods on rice cultivars in Indian rice field. Online J Biol Sci 3: 119-123.

Senthilkumar, K. (2003) Productivity of hybrid rice under water saving irrigation and in situ weed incorporation.M.Sc Thesis, Tamil Nadu Agricultural University, Coimbatore.

Shibayama, H. (1991) Integrated management of paddy weeders in Japan. National agricultural research center (NARC).

Sinha, S.K. and Talati, J. (2007) Productivity impacts of the system of rice intensification (SRI): A case study in West Bengal, India. Agr Water Manag 87: 55-60.

Tamado, T., Milberg, P. (2000) Weed flora in arable fields of eatern Ethiopiawiht emphasis on the occurrence of (*Parthenium hysteroph* orus). Weed Res 40: 507-512.

Tajuddin, A. (2009) Development of a power weeder for low land rice. IE (I), 90: 15-17.

Uphoff, N. (2003) Higher yields with fewer external inputs? The system of rice intensification and potential contributions to agricultural sustainability. Int J Agr Sustain 1(1): 38–50.

Zhang, Ze-Pu (1996) Weed management in transplanted rice. In B. A. Auld and K. U. Kim (Eds.) weed management in rice. FAO Plant production and Protection paper 139. Food and Agriculture Organization of the United Nations, Rome, Italy.