

INTERNATIONAL JOURNAL OF SCIENCE AND NATURE

© 2004 - 2016 Society For Science and Nature(SFSN). All Rights Reserved

www.scienceandnature.org

TOXICITY EFFECT OF CALCIUM CARBIDE ON QUANTITATIVE TRAITS OF THE SILKWORM, BOMBYX MORI L

^{1*}Shivkumar, ²Ramya, M.N. & ²Subramanya, G.

¹Central Sericultural Research and Training Institute Central Silk Board, Pampore-192121, Jammu & Kashmir, INDIA ²Department of Sericulture, Manasagangothri, University of Mysore, Mysore-570006, Karnataka, INDIA *Corresponding author email shivabsajjan@gmail.com

ABSTRACT

An experimental research was conducted to test the calcium carbide (CaC_2) toxic effect on six important economic traits through two different methods (toxicity parameters) in two voltine groups of the silkworm *Bombyx mori*. The calcium carbide in four sublethal concentrations were administered to V instar larvae by oral and topical methods to a multivoltine race of Nistari and a bivoltine race of NB₄D₂ race and rearing was conducted through standard procedure under equipped with good laboratory condition. The obtained data was subjected to ANOVA for statistical tests and results have indicated that, a high concentration of calcium carbide is bring about significant effect (P<0.05) on traits/parameters assessed. Further, more pronounced effect is observed in the batches treated with calcium carbide by oral method than compared to topical application. Hence, it is noteworthy that, the effect of calcium carbide on quantitative (economic) traits of silkworm *Bombyx mori* is harmful (loss) towards silk production and this research is being considered as pioneer work by utilizing silkworm *Bombyx mori* as a model organism are discussed in the light of its awareness to the sericulture industry.

KEY WORDS: CaC2, Toxicity, Economic traits, Bombyx mori.

INTRODUCTION

India is being multi-population and diversified country, wherein excess uses of artificially fruits repining agents are occurred in plenty, such as ethylene, methionine, ethephon, ethrel and calcium carbide (CaC_2) . The ethylene is being considered as a plant hormone, because it involved in regulation of several physiological responses (Abeles et al., 1992; Reid, 1995; Arshad and Fragkenberger, 1998). Besides, the calcium carbide is being an established precursor of ethylene and common called as calcium carbide, actually it is improper but proper name is "calcium acetylide" and popularly called as "masala" is one of the commonly used chemical for artificial repining of various fruits, such as mango, banana, papaya, tomato, citrus fruits, etc. in many countries like, Pakistan, Brazil, Malaysia, Philippines Australia, South Africa, India, etc. (Bhuller, 1982; Medlicott et al., 1987; Sudhakar, 2006; Rahman et al., 2008; Siddiqui, 2008; Siddiqui and Dhua, 2009; Sy and Wainwright, 1990; Sinha, 2010 and Siddqui and Dhua, 2010). It is considered fact that, in India CaC₂ was utilizing for numerous fruits but neglecting the fact is banned under the prevention of food adulteration act 1954 and prevention of food adulteration rule 1955 (Siddiqui and Dhua, 2010). Apart, recently Food Safety and standards authority of India and Ministry of Consumer Affairs, Food and Public Distribution of India issued a notice, stating that, CaC₂ is a very harmful chemical for human health; it contains arsenic and phosphorous hydride (Delpierre, 1974), causes neurological system by inducing prolonged hypoxia (Lewis and Sax, 2004), headache, dizziness, mood disturbances, sleepiness, mental confusion, memory loss, cerebral edema and seizures, burning sensation of the

eyes, chest and skin, cough, etc (Per et al. 2007 and Siddiqui and Dhua, 2010) and inhalation of 33% or 35% can cause unconsciousness within 5 and 7 minutes (Bingham et al. 2001). Moreover, in the field, it is indicated that applicability of CaC₂ in combination with N fertilizer increased the green pod vield as well nitrogen economy of soil and yield of Okra (Kashif, et al., 2007), because, researchers have used CaC2 as nitrification inhibitor in soil and have reported substantial improvement in N economy (Arshad and Frankenberger, 2002 and Yaseen et al., 2006) and the fertilizers are widely utilized for plants to enhance the crop production, recent evidences revealed that, utility of CaC₂ not only fruits repining but also to enhance the growth parameters and yield of many plants like, significant influence on growth parameters and rice yield (Akhtar et al., 2004 and Yaseen et al., 2009), increases plant height of Sovabean (Arshad et al., 1994), etc. On the other hand, silkworm, Bombyx mori is a monophagous insect, depends only on mulberry leaves as a food material. Apart, mulberry plant is being deep rooted, perennial and evergreen plant with the usage of various kinds of chemically modified insecticides, pesticides, fertilizers, etc are seen during silkworm rearing and mulberry cultivation. As a result, several pesticides in the form of fungicides, insecticides, etc are utilizing to control the many diseases comes across while in the silkworm as well as mulberry plant. In spite of knowing the values of CaC₂ for various proposes yet, the extent of toxic effects to the non-target organism, beside silkworm is very merge in spite of its usage in sericulture and silkworm Bombyx mori being an ideal bioassay material for toxicological studies. Hence, the authors in the present investigation have studied the effects of CaC2

both on the rearing performance and toxicity parameters is being pioneer work by utilizing silkworm *Bombyx mori* as a model organism. Apart, the evaluation of the economic traits is being considered as an additional support for the toxicological studies.

MATERIALS & METHODS

The disease free layings of two aboriginal pure races viz., a multivoltine of Nistari race and a bivoltine of NB₄D₂ race were maintained in the germplasm bank of Department of Studies in Sericulture Science, University of Mysore, Karnataka, India formed the biological material for the present research investigation. The CaC₂ was procured from the Loba Chemie, Pvt. Ltd, India, with the molecular weight of 64.10. The layings were prepared through the standard procedure of Tazima, (1978) and after hatching, the silkworm larvae of said two races were maintained up to IV moult by following standard rearing procedures suggested by Krishnaswami et al., (1978). The larvae of each race after resuming from the IV moult were made into groups of larvae comprising 100 each in three replicates. The CaC₂ was administered to both early and late V instar larvae of selected races by following the two popular methods of pesticide administration viz., oral and topical methods. The four sublethal concentrations derived from the pilot toxicity experiments of Deepak, (1998) were selected and the method followed is described below. **Oral method:** The four sublethal concentrations of CaC₂ ranging from 5 to 20 x 10² ppm were prepared in distilled water and the volume of solution was 100 ml (Plate-1). The M5/Kanva-2 variety mulberry leaves, which are suitable to this larval stadium, were collected and dipped in the four sublethal concentrations of CaC₂ for 30 minutes and simultaneously treated leaves were surfaces air dried under hygienic laboratory condition and stored in labeled polythene covers having perforations and fed to larvae in groups of 100 each in three replications for a day (four feedings). Parallel to this, a control batch was setup by feeding the leaves dipped in distilled water. Subsequently, both treated and control batches were fed with normal leaves from next day onwards.

Topical method: The sublethal concentrations of CaC_2 ranging from 5 to 20 grams/100 larvae was dusted evenly over the larvae of the races selected in groups comprising 100 individuals in each stages mentioned above using a muslin cloth. On the other hand, one hundred larvae without such treatment served as control.

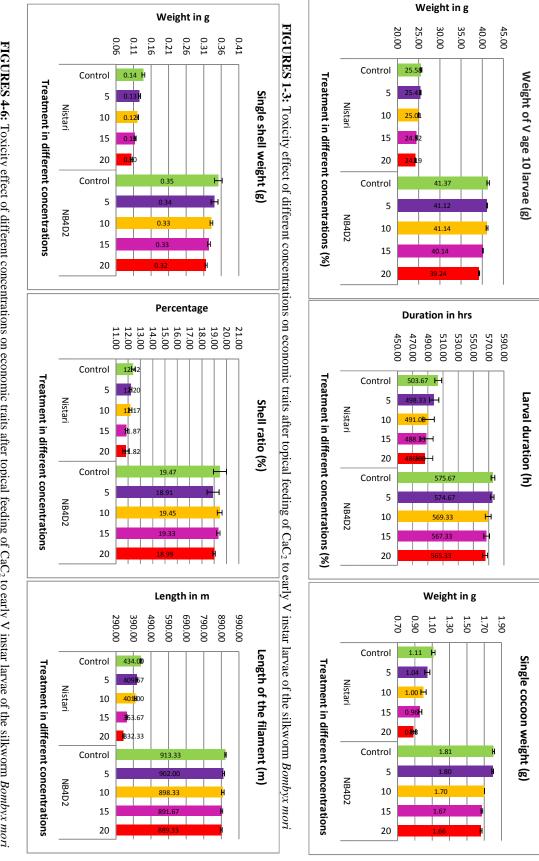
Moreover, after the administration of CaC_2 by oral and topical methods, both control and treated batches were reared following the standard procedures till spinning. The experimental batches were subjected to the assessment of toxicity as well as the six economic important traits such as, V age 10 larval weights (g), larval duration (hrs), single cocoon weight (g), single shell weight (g), shell ratio (%) and filament length (mtr). The results obtained from the experiment thereby were statistically analyzed through ANOVA test.

RESULTS & DISCUSSION

The data pertaining to the oral as well as topical application of calcium carbide to the early V instar larvae of two different voltine groups of the silkworm Bombyx mori are presented in tables-1 and 2 (Same are represented as figures from 1-12) respectively. The significant differential effect was noticed in all the races selected for the experiment to almost all the commercial traits and two toxicity parameters analyzed. The important traits of larval weight and cocoon weight were exhibited highest of 24.253 ±0.04g, 41.117 ±0.07g and 0.127 ±0.003g, 0.341 ± 0.010 g in Nistari and NB₄D₂ races respectively at 5% among the treated batches with CaC₂ through oral method against control, while both races have shown the minimum effect for these traits with increases the concentration of CaC₂. Further, there is a statistical significant difference (*) and highly significant difference (**) decreases (P<0.05) in the larval weight and cocoon weight after the concentration of CaC₂ treatments decreases in all the two races tested. For the traits larval duration, it is observed that, the reduction of larval duration occurred in the both races selected for the experiment from 503.67±4.63h (control) to 486.00 ± 10.5 (20% CaC₂) and 575.67 ± 2.40 (control) to 565.33 ± 3.18 (20% $CaC_2)$ in Nistari and NB₄D₂ races respectively through oral feeding and trait shown statistically non-significant (P>0.05) by both toxicity parameters except NB₄D₂ race exhibited highly significant difference (P<0.05) through oral feeding method. For the post cocoon parameters namely, shell weight (Figs.4&10), Nistari revealed highly significant difference (P<0.05) in oral feeding compared to topical (non-significant), but in case of NB₄D₂ race showed highly significant through both toxicity parameters observed in Tables 1 and 2 (Figs 4&10) with compared to control. On the other hand, it is very interesting that, for the trait shell ratio (Figs. 5 & 11) statistically shown non-significant difference (P>0.05) of toxicity effect through both toxicity parameters (oral & topical methods) among all the races (Tables 1&2). Moreover, it is important to note that, the trait filament length reeled showed lowest of 332.33±4.91m filament length (Table-1&Fig.6) treated with CaC₂ at 20% by oral method than compared to topical (361.00 \pm 5.51m) at the same concentration (Table-2 & Fig.12) in Nistari race. On other hand, the same pattern of CaC₂ toxicity effect observed for said traits in NB_4D_2 race. In addition to this, it is noteworthy that, the two races of same trait statistically exhibited highly significant difference (P<0.05) through both toxicity parameters except NB₄D₂ race shown non-significant difference (P>0.05) administered CaC₂ with orally.

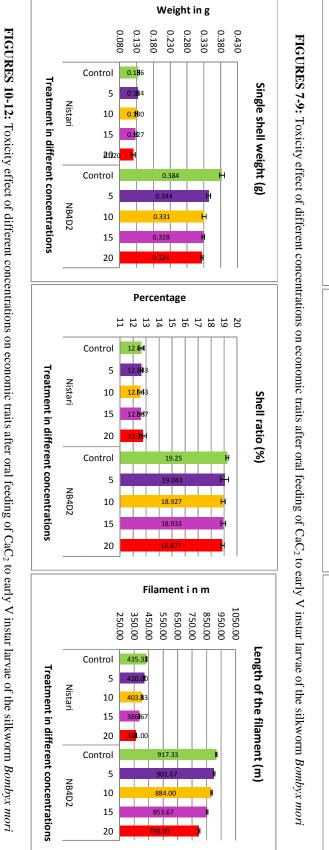
Tenito	CaC_2 treatment in		Larval	Single cocoon	Single shell	Shell ratio	ll ratio Length of the
Races	different	age IU Iarvae (و)	duration (h)	weight (g)	weight (g)		filament (m)
_	concentrations (%)		Mean±SE	Mean±SE	Mean±SE	Mean±SE	Mean±SE
	Control	24.917 ± 0.05	503.67±4.63	1.113 ± 0.02	0.138 ± 0.004	12.417 ± 0.15	434.00 ± 4.36
	S	24.253 ± 0.04	498.33 ± 6.12	1.043 ± 0.03	$0.127{\pm}0.003$	12.203 ± 0.10	409.67 ± 4.91
Nistari	10	23.327 ± 0.27	491.00 ± 7.51	1.000 ± 0.03	0.122 ± 0.002	12.173 ± 0.13	401.00 ± 5.51
	15	22.143 ± 0.04	488.33 ± 8.67	0.960 ± 0.02	$0.114{\pm}0.003$	11.867 ± 0.08	353.67 ± 4.26
	20	$21.353{\pm}0.08$	486.00 ± 10.5	$0.883 {\pm} 0.03$	$0.104{\pm}0.003$	11.817 ± 0.26	$332.33{\pm}4.91$
	F-test	12.672*	0.898 ^{N/S}	10.394*	15.330**	2.591 ^{N/S}	75.806**
	Control	41.370 ± 0.29	575.67±2.40	1.807 ± 0.01	0.352 ± 0.011	19.473 ± 0.53	913.33±3.53
	J	41.117 ± 0.07	574.67±2.33	$1.797{\pm}0.01$	0.341 ± 0.010	$18.913{\pm}0.49$	$902.00{\pm}6.08$
NB_4D_2	10	41.140 ± 0.21	569.33±3.85	1.703 ± 0.00	0.332 ± 0.004	19.447 ± 0.20	898.33 ± 7.27
	15	40.140 ± 0.09	567.33 ± 3.71	$1.673 {\pm} 0.01$	0.325 ± 0.004	19.333 ± 0.14	$891.67{\pm}5.46$
	20	$39.240{\pm}0.12$	565.33 ± 3.18	1.663 ± 0.01	0.317 ± 0.003	$18.993 {\pm} 0.10$	$889.33 {\pm} 5.55$
	F-test	25.087 ^{N/S}	2.058 **	105.075**	3.770*	0.483 ^{N/S}	2.781 ^{N/S}
	SE(m)±	0.158	5.921	0.020	0.006	0.267	5.28
	$SE(d) \pm$	0.224	8.373	0.028	0.008	0.377	7.46
	CD at 5%					2	1.10
		0.470	17.58	0.058	0.016	0.793	15.68
TABLE 2: Effect of	C.V. (%)	0.470 0.788	17.58 1.928	0.058 2.482	0.016 4.219	0.793 2.950	15.68 1.42
/	$\frac{C.V.(\%)}{C.V.(\%)} = Sig$ toxicity parameter:	C.D. at 5% 0.470 17.58 0.058 0.016 0.79 C.V. (%) 0.788 1.928 2.482 4.219 2.95 * = Significant (P < 0.05), ** = Highly significant (P < 0.05), N/S = Non-significant (P > 0.05) * = Significant (P < 0.05), ** = Highly significant (P < 0.05), N/S = Non-significant (P > 0.05) TABLE 2: Effect of toxicity parameters (@) and economic traits after topical feeding of CaC ₂ to early V instar larvae	17.58 1.928 - Highly significar traits after topicz	0.058 2.482 at (P <0.05), N/S = 1 feeding of Ca(0.016 4.219 : Non-significant (F 22 to early V insta		of the silkworm, <i>Bombyx mor</i> i
	$\frac{\text{C.V. (%)}}{\text{K.V. (%)}} = \text{Sig}$ $\text{toxicity parameter}$ $\text{CaC}_2 \text{ treatment in}$	0.470 0.788 nificant (P <0.05), ** = s (@) and economic Weight of V age 10	17.58 1.928 - Highly significar traits after topica Larval duration	0.058 2.482 at (P <0.05), N/S = 1 feeding of Ca(Single cocoon	0.016 4.219 Non-significant (F 2 to early V instance Single shell		15.68 1.42 Ikworm, <i>Bomby</i> Length of the
Traits	$\frac{C.V.(\%)}{C.V.(\%)}$ * = Sig f toxicity parameter: CaC ₂ treatment in different	0.470 0.788 inficant (P <0.05), ** = (@) and economic Weight of V age 10 larvae (g)	17.58 1.928 traits after topica Larval duration (h)	0.058 2.482 1t (P <0.05), N/S = 1 feeding of Ca(Single cocoon weight (g)	0.016 4.219 Non-significant (F 2 to early V insta Single shell weight (g)		15.68 1.42 Ikworm, <i>Bomby</i> Length of the filament (m)
/	$\frac{\text{C.V. (\%)}}{\text{K.V. (\%)}} = \text{Sig}$ $* = \text{Sig}$ $\text{Toxicity parameters}$ $\text{Toxicity parameters}$ $\text{Toxicity parameters}$ $\text{Toxicity parameters}$ $\text{Toxicity parameters}$	0.470 0.788 nificant (P <0.05), ** = (@) and economic Weight of V age 10 larvae (g) Mean±SE	17.58 1.928 traits after topica Larval duration (h) Mean±SE	0.058 2.482 1 (P <0.05), N/S = 1 feeding of Ca(Single cocoon weight (g) Mean±SE	$\begin{array}{c} 0.016\\ 4.219\\ \hline \end{array}$ Non-significant (F to early V instance of the shell shell weight (g) Mean±SE		15.68 1.42 Ikworm, <i>Bomby</i> Length of the filament (m) Mean±SE
Traits	$\frac{C.V.(\%)}{C.V.(\%)} = \text{Sig}$ $* = \text{Sig}$ f toxicity parameter: CaC ₂ treatment in different Concentrations(%) Control	0.470 0.788 inficant (P <0.05), ** = (@) and economic Weight of V age 10 larvae (g) <u>Mean±SE</u> 25.583±0.17	17.58 1.928 traits after topica Larval duration (h) 505.67±3.18	0.058 2.482 11 (P <0.05), N/S = 11 feeding of Cat Single cocoon weight (g) Mean±SE 1.080±0.04	$\begin{array}{c} 0.016\\ 4.219\\ \end{array}$ Non-significant (F 2 to early V instrained to early V instrained to early V methods and the early V methods and the early of the early o		15.68 1.42 kworm, <i>Bomby</i> Length of the filament (m) Mean \pm SE 435.33 ± 3.18
Traits	$\frac{C.V.(\%)}{C.V.(\%)} = \text{Sig}$ $* = \text{Sig}$ f toxicity parameter: CaC ₂ treatment in different Concentrations(%) Control 5	0.470 0.788 inficant (P <0.05), ** = (@) and economic Weight of V age 10 larvae (g) Mean±SE 25.583±0.17 25.410±0.15	17.58 1.928 I Highly significar traits after topics Larval duration (h) Mean±SE 505.67±3.18 502.00±4.36	0.058 2.482 1 feeding of Cat Single cocoon weight (g) Mean±SE 1.080±0.04 1.060±0.03	0.016 4.219 4.219 Non-significant (F 2 to early V insta Single shell weight (g) Mean \pm SE 0.136 \pm 0.003 0.134 \pm 0.003		15.68 1.42 I.42 I.42 Length of the filament (m) Mean±SE 435.33±3.18 420.00±5.20
Traits	$\frac{\text{C.V. (\%)}}{\text{C.V. (\%)}} = \text{Sig}$ $* = \text{Sig}$ $\text{toxicity parameters}$ $\text{CaC}_2 \text{ treatment in}$ Lifferent $\frac{\text{Concentrations(\%)}}{\text{Control}}$ $\frac{5}{10}$	0.470 0.788 inficant (P <0.05), ** = (@) and economic Weight of V age 10 larvae (g) Mean±SE 25.583±0.17 25.410±0.15 24.340±0.27	17.58 1.928 Highly significar traits after topics Larval duration (h) Mean±SE 505.67±3.18 502.00±4.36 498.33±3.84	0.058 2.482 1 feeding of Cat Single cocoon weight (g) Mean+SE 1.080±0.04 1.060±0.03 1.033±0.04	$\begin{array}{c} 0.016 \\ 4.219 \\ \hline \\ 4.219 \\ \hline \\ 2 \text{ to early V insta} \\ \hline \\ \text{Single shell} \\ \text{weight (g)} \\ \hline \\ \text{Mean}{\pm}\text{SE} \\ 0.136 {\pm}0.003 \\ 0.130 {\pm}0.003 \\ \hline \end{array}$		$15.68 \\ 1.42 \\$
Traits	$\frac{C.V.(\%)}{C.V.(\%)} = \text{Sig}$ $* = \text{Sig}$ f toxicity parameter: CaC ₂ treatment in CaC ₂ treatment in different Concentrations(%) Control 5 15	0.470 0.788 inficant (P <0.05), *** = (@) and economic Weight of V age 10 larvae (g) Mean±SE 25.583±0.17 25.410±0.15 24.340±0.27 24.523±0.14	17.58 1.928 1.928 1.928 1.928 traits after topics Larval duration (h) Mean±SE 505.67±3.18 502.00±4.36 498.33±3.84 494.33±3.84	0.058 2.482 2.482 1 feeding of Cat Single cocoon weight (g) Mean+SE 1.080+0.04 1.060+0.03 1.033+0.04	$\begin{array}{c} 0.016 \\ 4.219 \\ \hline 4.219 \\ \hline 1000 \\ 2 \text{ to early V instant (F} \\ \hline 1000 \\ \text{Single shell} \\ \text{weight (g)} \\ \hline 1000 \\ \text{Mean} \\ 1000 \\ 10136 \\ \pm 0.003 \\ 0.134 \\ \pm 0.003 \\ 0.130 \\ \pm 0.003 \\ 0.127 \\ \pm 0.004 \end{array}$		15.68 1.42 1.42 Length of the filament (m) Mean±SE 435.33±3.18 420.00±5.20 403.33±5.61 386.67±3.18
Traits	$\frac{C.V. (\%)}{C.V. (\%)} = Sig$ $* = Sig$ $f \text{ toxicity parameter:}$ $\frac{CaC_2 \text{ treatment in}}{CaC_2 \text{ treatment in}}$ $\frac{Concentrations(\%)}{Control}$ 5 5 10 15 20	0.470 0.788 (@) and economic (@) and economic Weight of V age 10 larvae (g) Mean±SE 25.583±0.17 25.410±0.15 24.340±0.27 24.523±0.14 24.190±0.09	17.58 1.928 1.928 traits after topics Larval duration (h) Mean±SE 505.67±3.18 502.00±4.36 498.33±3.84 494.33±3.84 489.00±4.16	$\begin{array}{c} 0.058\\ 2.482\\ 2.482\\ \end{array}$ tt (P < 0.05), N/S = tt (P < 0.05), N/S = 0.05\\ l feeding of Catorial C	$\begin{array}{c} 0.016 \\ 4.219 \\ \hline 4.219 \\ \hline 1000 \\ \hline 1000$		15.68 1.42 1.42 Length of the filament (m) Mean±SE 435.33±3.18 420.00±5.20 403.33±5.61 386.67±3.18 361.00±5.51
stari	$\frac{\text{C.V. (\%)}}{\text{C.V. (\%)}} = \text{Sig}$ $* = \text{Sig}$ $\frac{\text{f toxicity parameter:}}{\text{CaC2 treatment in}}$ $\frac{\text{CaC2 treatment in}}{\text{Concentrations(\%)}}$ $\frac{\text{Control}}{\text{Control}}$ 5 10 15 5 10 15 15 16 15 16 15 16 15 16 15 16 15 16	0.470 0.788 0.788 (@) and economic Weight of V age 10 larvae (g) Mean±SE 25.583±0.17 25.410±0.15 24.340±0.27 24.523±0.14 24.190±0.09 124.282**	17.58 1.928 1.	$\begin{array}{c} 0.058\\ 2.482\\ 2.482\\ \end{array}$ t (P <0.05), N/S = t	$\begin{array}{c} 0.016\\ 4.219\\ \pm \text{Non-significant (I}\\ \mathbb{Z}_2 \text{ to early V insta}\\ \text{Single shell}\\ \text{Weight (g)}\\ \text{Mean} \pm \text{SE}\\ 0.136 \pm 0.003\\ 0.134 \pm 0.003\\ 0.130 \pm 0.003\\ 0.130 \pm 0.003\\ 0.127 \pm 0.004\\ 0.120 \pm 0.006\\ 2.440 \text{ NS} \end{array}$		15.68 1.42 1.42 Length of the filament (m) Mean±SE 435.33±3.18 420.00±5.20 403.33±5.61 386.67±3.18 361.00±5.51 38.421**
stari	$\frac{\text{C.V. (\%)}}{\text{C.V. (\%)}} = \text{Sig}$ $* = \text{Sig}$ $\text{f toxicity parameter:}$ $\frac{\text{CaC}_2 \text{ treatment in}}{\text{different}}$ $\frac{\text{Concentrations(\%)}}{\text{Control}}$ $\frac{\text{Control}}{15}$ $\frac{15}{15}$ $\frac{15}{15}$ $\frac{15}{15}$ $\frac{15}{15}$	0.470 0.788 inficant (P <0.05), ** = (@) and economic Weight of V age 10 larvae (g) Mean±SE 25.583±0.17 25.410±0.15 24.340±0.27 24.523±0.14 24.190±0.09 124.282** 41.437±0.11	17.58 1.928 1.928 1.928 1.928 Larval duration (h) Mean±SE 505.67±3.18 502.00±4.36 498.33±3.84 494.33±3.84 494.33±3.84 494.33±3.84 489.00±4.16 2.784 ^{NS} 580.33±6.39	$\begin{array}{c} 0.058\\ 2.482\\ 2.482\\ \end{array}$	$\begin{array}{c} 0.016\\ 4.219\\ \hline 4.219\\ \hline 1.001 \\ 1.001 \\ 2.101 \\ 1.001 \\ 2.101 \\ 1.001 $		15.68 1.42 1.42 Length of the filament (m) Mean±SE 435.33±3.18 420.00±5.20 403.33±5.61 386.67±3.18 361.00±5.51 38.421*** 917.33±4.98
Traits stari	$\frac{C.V.(\%)}{C.V.(\%)} = Sig$ $* = Sig$ $f \text{ toxicity parameter:}$ $\frac{CaC_2 \text{ treatment in}}{CaC_2 \text{ treatment in}}$ $\frac{Concentrations(\%)}{Control}$ 5 10 15 20 20 $F-\text{test}$ $Control$ $F-\text{test}$ $Control$	0.470 0.788 0.725	17.58 1.928 1.928 1.928 1.928 Larval significar Larval duration (h) Mean±SE 505.67±3.18 502.00±4.36 498.33±3.84 494.33±3.84 494.33±3.84 494.33±3.84 489.00±4.16 2.784 ^{NS} 580.33±6.39 574.33±4.98	$\begin{array}{c} 0.058\\ 2.482\\ 2.482\\ 1.660\mathrm{mg}\mathrm{or}\mathrm{CaC}\\ \mathrm{Singlecocoon}\\ \mathrm{weight(g)}\\ \mathrm{Mean+SE}\\ 1.080{\pm}0.04\\ 1.060{\pm}0.03\\ 1.033{\pm}0.04\\ 0.997{\pm}0.05\\ 1.671\mathrm{NS}\\ 1.997{\pm}0.04\\ 1.807{\pm}0.04\\ 1.807{\pm}0.04\\ \end{array}$	$\begin{array}{c} 0.016\\ 4.219\\ \hline 4.219\\ \hline 1.001 \\ 2 \text{ to early V install Single shell}\\ \hline \text{Weight (g)}\\ \hline \text{Mean}{\pm}\text{SE}\\ 0.136 \pm 0.003\\ 0.134 \pm 0.003\\ 0.130 \pm 0.003\\ 0.127 \pm 0.004\\ 0.120 \pm 0.006\\ \hline 2.2440 \text{ NS}\\ \hline 0.384 \pm 0.007\\ 0.344 \pm 0.006\\ \hline \end{array}$		15.68 1.42 1.42 Length of the filament (m) Mean±SE 435.33±3.18 420.00±5.20 403.33±5.61 386.67±3.18 361.00±5.51 38.421** 917.33±4.98 901.67±5.78
Traits stari	$\frac{\text{C.V. (\%)}}{\text{* = Sig}} \\ * = \text{Sig} \\ \text{* roxicity parameter:} \\ \text{CaC2 treatment in} \\ \text{CaC2 treatment in}$	$\begin{array}{c} 0.470\\ 0.788\\ \hline 0.788\\ $	17.58 1.928 1.928 1.928 1.928 1.928 Larval duration (h) Mean±SE 505.67±3.18 502.00±4.36 498.33±3.84 494.33±3.84 494.33±3.84 494.33±3.84 499.00±4.16 2.784 ^{NS} 580.33±6.39 574.33±4.98 571.00±5.86	$\begin{array}{c} 0.058\\ 2.482\\ 2.482\\ 1.660\pm0.55, N/S=\\ 1.660\pm0.05\\ N/S=\\ 1.080\pm0.04\\ 1.060\pm0.04\\ 1.060\pm0.03\\ 1.033\pm0.04\\ 1.060\pm0.03\\ 1.033\pm0.04\\ 1.0997\pm0.05\\ 1.671\text{NS}\\ 1.997\pm0.04\\ 1.807\pm0.00\\ 1.750\pm0.03\\ \end{array}$	$\begin{array}{c} 0.016\\ 4.219\\ \pm \text{Non-significant} (\texttt{H}\\ \texttt{Single shell}\\ \texttt{Single shell}\\ \texttt{Weight} (\texttt{g})\\ \texttt{Mean}\pm\texttt{SE}\\ 0.136\pm0.003\\ 0.134\pm0.003\\ 0.130\pm0.003\\ 0.127\pm0.004\\ 0.120\pm0.006\\ 2.2440 \text{ NS}\\ 0.384\pm0.007\\ 0.344\pm0.006\\ 0.331\pm0.006\\ \end{array}$		15.68 1.42 1.42 Length of the filament (m) Mean±SE 435.33±3.18 420.00±5.20 403.33±5.61 386.67±3.18 361.00±5.51 38.421** 917.33±4.98 901.67±5.78 884.00±4.36
Stari	$\frac{\text{C.V. (\%)}}{\text{C.V. (\%)}} = \text{Sig}$ $* = \text{Sig}$ $f \text{ toxicity parameter:}$ $\frac{\text{CaC}_2 \text{ treatment in}}{\text{different}}$ $\frac{\text{Concentrations(\%)}}{\text{Control}}$ 5 10 15 $\frac{\text{F-test}}{5}$ 10 15	$\begin{array}{c} 0.470\\ 0.788\\ \hline 0.10\\ \hline$	17.58 1.928 1.928 Larval duration (h) <u>Mean±SE</u> 505.67±3.18 502.00±4.36 498.33±3.84 494.33±3.84 494.33±3.84 494.33±3.84 50.00±4.16 2.784 ^{NS} 580.33±6.39 571.00±5.86 571.00±5.86	$\begin{array}{c} 0.058\\ 2.482\\ 2.482\\ 1.6601000000000000000000000000000000000$	$\begin{array}{c} 0.016\\ 4.219\\ \pm \mathrm{Non-significant} \ (\mathrm{F})\\ \mathbf{Single shell}\\ \mathrm{Single shell}\\ \mathrm{Weight} \ (\mathrm{g})\\ \mathrm{Mean\pm SE}\\ 0.136 \pm 0.003\\ 0.134 \pm 0.003\\ 0.130 \pm 0.003\\ 0.127 \pm 0.004\\ 0.120 \pm 0.006\\ 2.440 \ \mathrm{NS}\\ 0.384 \pm 0.007\\ 0.344 \pm 0.006\\ 0.331 \pm 0.006\\ 0.328 \pm 0.004\\ \end{array}$		1.42 1.42 1.42 Length of the filament (m) Mean±SE 435.33±3.18 420.00±5.20 403.33±5.61 386.67±3.18 361.00±5.51 38.421** 917.33±4.98 901.67±5.78 884.00±4.36 853.67±5.24
Traits stari	$\frac{\text{C.V. (%)}}{\text{C.V. (%)}} = \text{Sig}$ $* = \text{Sig}$ $* = \text{Sig}$ $\text{f toxicity parameter:}$ $\frac{\text{CaC}_2 \text{ treatment in}}{\text{Concentrations(\%)}}$ $\frac{\text{Concentrations(\%)}}{\text{Control}}$ $\frac{5}{10}$ $\frac{15}{5}$ $\frac{\text{F-test}}{5}$ $\frac{15}{5}$	$\begin{array}{c} 0.470\\ 0.788\\ \hline 0.10\\ $	17.58 1.928 1.928 Larval duration (h) <u>Mean±SE</u> 505.67±3.18 502.0±4.36 498.33±3.84 494.33±3.84 494.33±3.84 494.33±3.84 502.0±4.16 2.784 ^{NS} 580.33±6.39 574.33±6.39 574.33±6.39 571.00±5.86 570.33±5.49 563.33±5.49	$\begin{array}{c} 0.058\\ 2.482\\ 2.482\\ 1.6601000000000000000000000000000000000$	$\begin{array}{c} 0.016\\ 4.219\\ \hline 4.219\\ \hline 1.001 \\ 2 \\ \text{In on-significant (F}\\ \hline 2 \\ \text{to early V instance}\\ \text{Single shell}\\ \text{Weight (g)}\\ \hline \text{Mean}{\pm}\text{SE}\\ 0.136 \pm 0.003\\ 0.134 \pm 0.003\\ 0.130 \pm 0.003\\ 0.127 \pm 0.004\\ 0.120 \pm 0.006\\ \hline 2.2440 \\ \text{NS}\\ \hline 0.384 \pm 0.007\\ 0.384 \pm 0.006\\ 0.331 \pm 0.006\\ 0.328 \pm 0.004\\ 0.324 \pm 0.003\\ \hline \end{array}$		1.42 1.42 1.42 Length of the filament (m) Mean±SE 435.33±3.18 420.00±5.20 403.33±5.61 386.67±3.18 361.00±5.51 <u>38.421***</u> 917.33±4.98 901.67±5.78 884.00±4.36 853.67±5.24 798.00±5.69
Stari	$\frac{\text{C.V. (\%)}}{\text{C.V. (\%)}} = \text{Sig}$ $* = \text{Sig}$ $\frac{\text{F toxicity parameter:}}{\text{CaC2 treatment in}}$ $\frac{\text{CaC2 treatment in}}{\text{Concentrations(\%)}}$ $\frac{\text{Control}}{\text{Control}}$ $\frac{\text{F test}}{\text{Control}}$ $\frac{\text{F test}}{\text{5}}$ $\frac{10}{15}$ $\frac{10}{15}$ $\frac{10}{15}$ $\frac{10}{15}$	$\begin{array}{c} 0.470\\ 0.788\\ \hline 0.10\\ $	17.58 1.928 1.928 Larval duration (h) Mean±SE 505.67±3.18 502.00±4.36 494.33±3.84 494.33±3.84 494.33±3.84 494.33±3.84 494.33±3.84 494.33±3.84 50.00±4.16 2.784 ^{NS} 580.33±6.39 574.33±4.98 571.00±5.86 570.33±5.49 563.33±4.98	$\begin{array}{c} 0.058\\ 2.482\\ 2.482\\ 2.482\\ 1.6601000000000000000000000000000000000$	$\begin{array}{c} 0.016\\ 4.219\\ \hline 4.219\\ \hline 1.001 \\ 2 \\ \text{In on-significant (F}\\ \hline 2 \\ \text{to early V instance of the sell}\\ \hline \\ \text{Single shell}\\ \text{weight (g)}\\ \hline \\ \text{Mean} \\ \text{Mean} \\ \text{Mean} \\ \text{Single shell}\\ \hline \\ 0.136 \\ \pm 0.003\\ 0.134 \\ \pm 0.003\\ 0.130 \\ \pm 0.003\\ 0.127 \\ \pm 0.004\\ 0.120 \\ \pm 0.006\\ 0.331 \\ \pm 0.006\\ 0.331 \\ \pm 0.006\\ 0.324 \\ \pm 0.004\\ 0.324 \\ \pm 0.004\\ 0.324 \\ \pm 0.003\\ 21.002 \\ \text{**}\\ \end{array}$		1.42 1.42 1.42 1.42 1.42 1.42 1.42 Length of the filament (m) Mean±SE 435.33±3.18 420.00±5.20 403.33±5.61 386.67±3.18 361.00±5.51 <u>38.421***</u> 917.33±4.98 901.67±5.78 884.00±4.36 853.67±5.24 798.00±5.69 81.073***
B4D2	$\frac{\text{C.V. (\%)}}{\text{* = Sig}} \\ * = \text{Sig} \\ \text{* toxicity parameter:} \\ \text{CaC_2 treatment in} \\ \text{Inferent} \\ \text{Inferent} \\ \text{Concentrations(\%)} \\ \text{Control} \\ \text{Control} \\ \text{Control} \\ \text{F-test} \\ \text{F-test} \\ \text{SE(m)} \\ SE$	$\begin{array}{c} 0.470\\ 0.788\\ \hline 0.788\\ $	17.58 1.928 1.928 Larval duration (h) Mean±SE 505.67±3.18 502.00±4.36 494.33±3.84 494.33±3.84 494.33±3.84 494.33±3.84 494.33±3.84 494.33±3.84 50.00±4.16 2.784 ^{NS} 580.33±6.39 574.33±4.98 571.00±5.86 570.33±5.49 563.33±5.49 563.33±4.98 1.241 ^{NS} 1.241 ^{NS}	$\begin{array}{c} 0.058\\ 2.482\\ 2.482\\ 2.482\\ 1.6601000000000000000000000000000000000$	$\begin{array}{c} 0.016\\ 4.219\\ \hline \ \ \ \ \ \ \ \ \ \ \ \ \$		1.42 1
Stari	$\frac{C.V.(\%)}{C.V.(\%)} = Sig$ $* = Sig$ $f toxicity parameter:$ $CaC_2 treatment in different Concentrations(\%) Control 5 10 15 20 F-test Control 5 10 15 20 F-test SE(m) \pm SE(d) \pm$	$\begin{array}{c} 0.470\\ 0.788\\ \hline 0.788\\ $	17.58 1.928 1.928 Larval duration (h) Mean±SE 505.67±3.18 502.01±4.36 494.33±3.84 494.33±3.84 494.33±3.84 494.33±3.84 494.33±3.84 494.33±3.84 500.01±4.16 2.784 NS 580.33±6.39 574.33±4.98 571.00±5.86 570.33±5.49 563.33±4.98 571.00±5.86 570.33±5.49 563.33±4.98 1.241 NS 4.804 6.794	$\begin{array}{c} 0.058\\ 2.482\\ 2.482\\ 2.482\\ 1.482\\ 1.660\pm 0.05\\ 1.670\pm 0.05\\ 1.080\pm 0.04\\ 1.060\pm 0.03\\ 1.032\pm 0.04\\ 1.097\pm 0.05\\ 0.943\pm 0.05\\ 1.671\pm 0.05\\ 1.671\pm 0.03\\ 1.750\pm 0.03\\ 1.725\pm 0.01\\ 1.714\pm 0.01\\ 1.714\pm 0.01\\ 1.714\pm 0.01\\ 1.714\pm 0.02 **\\ 0.034\\ 0.048\\ \end{array}$	$\begin{array}{c} 0.016\\ 4.219\\ \hline 4.219\\ \hline 1.001 \\ 2 \\ \text{ to early V install Single shell}\\ \hline \text{ weight (g)}\\ \hline \text{ Mean \pm SE}\\ 0.136 \pm 0.003\\ 0.134 \pm 0.003\\ 0.130 \pm 0.003\\ 0.130 \pm 0.003\\ 0.127 \pm 0.004\\ 0.120 \pm 0.006\\ 0.384 \pm 0.007\\ 0.384 \pm 0.006\\ 0.331 \pm 0.006\\ 0.328 \pm 0.004\\ 0.328 \pm 0.004\\ 0.324 \pm 0.003\\ 0.324 \pm 0.003\\ 0.324 \pm 0.003\\ 0.007\\ \hline \end{array}$		1.42 1
Stari		$\begin{array}{c} 0.470\\ 0.788\\ \hline 0.788\\ $	17.58 1.928 1.928 1.928 Larval duration (h) Mean±SE 505.67±3.18 502.00±4.36 498.33±3.84 489.00±4.16 2.784 ^{NS} 580.00±4.16 2.784 ^{NS} 580.33±5.49 571.00±5.86 570.33±5.49 563.33±4.98 571.00±5.86 570.33±5.49 563.33±4.98 1.241 ^{NS} 4.804 1.241 ^{NS}	$\begin{array}{c} 0.058\\ 2.482\\ 2.482\\ 2.482\\ 1.482\\ 1.660\pm 0.05\\ 1.080\pm 0.05\\ 1.080\pm 0.04\\ 1.060\pm 0.03\\ 1.032\pm 0.04\\ 1.060\pm 0.05\\ 0.943\pm 0.05\\ 0.943\pm 0.05\\ 1.671\ NS\\ 1.997\pm 0.05\\ 1.671\ NS\\ 1.997\pm 0.04\\ 1.807\pm 0.00\\ 1.750\pm 0.03\\ 1.723\pm 0.01\\ 1.714\pm 0.01\\ 1.714\pm 0.01\\ 1.714\pm 0.01\\ 1.714\pm 0.01\\ 1.714\pm 0.02\\ 3.82\\ 0.0048\\ 0.004\\ \end{array}$	$\begin{array}{c} 0.016\\ 4.219\\ 1.219\\ 1.22 \text{ to early V instant (IF)}\\ Single shell weight (g)\\ Mean \pm SE\\ 0.136 \pm 0.003\\ 0.134 \pm 0.003\\ 0.130 \pm 0.003\\ 0.127 \pm 0.004\\ 0.120 \pm 0.006\\ 0.331 \pm 0.006\\ 0.331 \pm 0.006\\ 0.331 \pm 0.006\\ 0.328 \pm 0.004\\ 0.328 \pm 0.004\\ 0.328 \pm 0.004\\ 0.328 \pm 0.004\\ 0.324 \pm 0.003\\ 21.002^{**}\\ 0.0014\\ \end{array}$		1.42 1

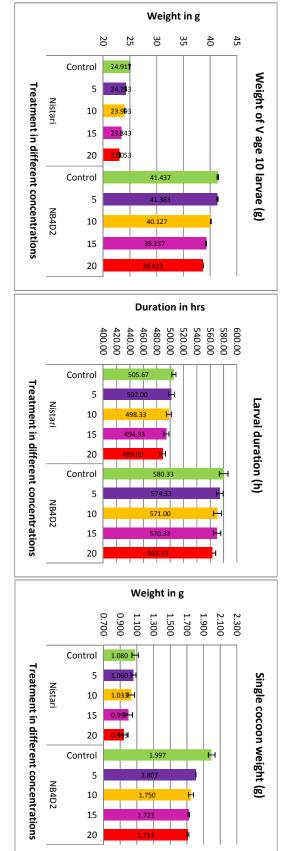
298



299

= Significant (P <0.05), ** = Highly significant (P <0.05), N/S = Non-significant (P >0.05)





300

Under topical application in both the selected Nistari and NB₄D₂ races showed insignificant difference (P>0.05), CaC₂ has induced larval weight in the highest concentration tested, which is statistically significant (P<0.05) while, there is insignificant difference (P>0.05) between treated and control batches for the trait. Further, for larval duration results was statistically insignificant (non-significant) in all concentrations treated with CaC₂ for the all races against the control batches. With regard to all traits assessed, it is noteworthy that, CaC₂ has induced significant effect (P<0.05) except shell ratio trait in both the races (oral & topical methods) and larval duration through topical administration respectively.

In the present investigation, the orally administered batches of silkworm larvae with CaC_2 have responded by tending to show reduction in the larval weight, cocoon weight, filament length and larval duration. For instance, a decrease in larval weight by 3.564g & 2.13g, cocoon weight by 0.23g & 0.144g and filament length by 101.67m & 24.00m in Nistari and NB₄D₂ races respectively through oral method, while same pattern was observed through topical application. On the other hand, the trait larval duration showed reduction by 17.67h (Nistari) & 10.34h (NB₄D₂) through oral toxicity method and by 16.67h & 17.00h in Nistari and NB₄D₂ races respectively through topical administration.

It is understood from research literatures survey, revealed retardation in larval growth resulting automatically decreases the post cocoon parameters and prolongation of larval duration when silkworms and drosophila were treated with several kinds of pesticides (Kuribayashi, 1981; Surendranath, 1993; Hiriyanna, 1997; Venkatareddy *et al.*, 1989 and Deepak, 1998). The authors observed a similar finding with calcium carbide agrees with the above results.

The results have indicated that the oral administration of CaC_2 has produced more pronounced effect on rearing parameters than the topical application as evidenced by lower larval weight subsequently reducing larval duration as well as cocoon and post cocoon characters. The similar results were investigated by using different chemicals by utilizing silkworm *Bombyx mori* (Kuwana *et al.*, 1967 and pai *et al.*, 1989). Moreover, it digested fact that, a trend of decrease noticed for the five out of six traits selected for the study (Tables 1&2). Hence, it is clear from the present studies have revealed various toxicity aspects of CaC₂, which may indicated the possible outcome of its usage in sericulture and warns us against the indiscriminate use of this harmful chemical.

ACKNOWLEDGEMENTS

The first author wishes to express sincere thanks to the University Grants Commission for providing the funds. We wish to thank the Chairman, Department of Studies in Sericulture Science, Manasagangothri, University of Mysore, for extending the laboratory facilities to carry out the research work.

REFERENCES

Abeles, F.B., Morgan, P.W and Saltveit, Jr, M.E. (1992) Ethylene in plant biology. 2nd Ed. Academic Press Inc. San Diego, CA, USA. Arshad, M and Frankenberger, Jr, W.T. (1998) Plant growth-regulating substances in the rhizosphere: Microbial production and function. Adv. Agron., 62: 45151.

Arshad, M., Hussain, A. and Javed, M. (1994) Response of soybean (*Glucine max*) to soil applied precursor of phytohormones. PGRSA Quarterly, 22: 17-18.

Deepak, S.A. (1998) Genotoxic effects of two pesticides, captan and methylparathion on silkworm, Bombyx mori., Ph.D. Thesis, University of Mysore, Mysore, India.

Kashif, S.R., Arshad, M and Abbas, M. (2007) Evaluation of calcium carbide as a soil amendment to improve nitrogen economy of soil and yield of Okra. Soil & Environ, 26(1): 69-74.

Hiriyanna, (1997) "Genotoxicity studies with two carbamate pesticides on silkworm, *Bombyx mori* L" Ph.D. thesis, University of Mysore, Mysore, India.

Kuribayashi, S. (1981) Studies on the effects of pesticides on silkworm, *Bombyx mori* L. Appl. Entomol. Zoo. 16: 423-431.

Surendranath, B. (1993) Studies on organophosphorous insecticide toxicity during 5th instar in silkworm *Bombyx mori*. Ph.D. Thesis, Sri Krishnadevaraya University, Ananthapur, India.

Venkatareddy, S., Sivaramreddy, N. and Ramamurthi, R. (1989) Carbaryl effects on the growth and silk qualities of the silkworm *Bombyx mori* L. Indian journal on sericulture, 28(2): 182-190.

Pai, I.K., Hegde, S.N and Krshnamurthy, N.B. (1989) IAA induced ontogenic variation in acid and alkaline phosphatase in silkworm *Bombyx mori* L. In: Chromosome damage by environmental agents. Reddy, P.P.(Ed.), Inst. Genetics, Hyderabad: 35-40.

Reid, M.S. (1995) Ethylene in plant growth, development and senescence. In: Plant hormones, physiology, biochemistry and molecular biology. P.J. Davies, Kluwer/ Academic Publ. Dordrecht, the Neatherland, pp. 486-508.

Rahman, A., Chowdhury, F.R and Alam, M.B. (2008) Artificial ripening: what we are eating. J.Med., 9: 42-44.

Siddiqui, M.W. (2008) Studies some aspects of mango ripening. Thesis submitted to Department of post harvest technology of horticultural crops, Bidhan Chandra Krishi Viswavidyalaya, Mohanpur, Nadia, India.

Medlicott, A.P., Sigrist, J.M., Reynolds, S.B and Thompson, K. (1987) Effects of ethylene and acetylene on mango fruit ripening. Ann. Appl.Biol. 111: 439-444.

Siddiqui, M.W and Dhua, R.S. (2009) Standardization of ethrel treatment for inducing ripening of mango var. Himsagar. In proceedings of international conference on horticulture (ICH-2009), Bangalore, 9-12 Nov-2009, pp.1641-1648. Siddiqui, M.W. and Dhua, R.S. (2010) Eating artificially ripened fruits is harmful, Current Science. 99(12): 1664-1668.

Bhullar, J.S. (1982) Ripening of langra mangoes with ethrel and calcium carbide. Prog. Hortic., 14: 71-72.

Sy, O. and Wainwright, H. (1990) Fruit ripening with calcium carbide. Trop. Sci., 30: 43-50.

Sudhakar, P. (2006) Now, a solution to ripen mango the right way. The Hindu, Tamil Nadu, 18 May 2006.

Sinha, K. (2010) Ripen fruit artificially, land up in jail. The Times of India, Kolkata, 25 June 2010.

Delpierre, M. (1974) Manuel de laboratoire de analyses des dentees alimentaires. Rapport Interne, FAO-ITA, 74: 12-15.

Bingham, E., Cohrssen, B and Powell, C.H. (2001) Patty's Toxicology Volume 1-9, John Wiley, New York, 5th edn, pp.407.

Javed, A. M., Arshad, M., Khalid, A. and Yaseen, M. (2004) Effect of calcium carbide- derived ethylene on growth and yield of rice., Pak. J. Life Soc. Sci., 2(1): 85-88.

Yassen, M., Hussain, S.U.R.K and Arshad, M. (2009) Effect of encapsulated calcium carbide on growth, yield and N use efficiency of rice (*Oryza sativa* L.), Pak. J. Bot., 41(4): 1619-1625.

Krishnaswami, S. (1978) New techniques of silkworm rearing. *CSRTI Bulletin* No. 2: CSRTI, Mysore, India, 1-23.

Tazima, Y. (1978) The Silkworm an important laboratory tool. National Institute of Genetics Kodansha Tokyo, Japan.